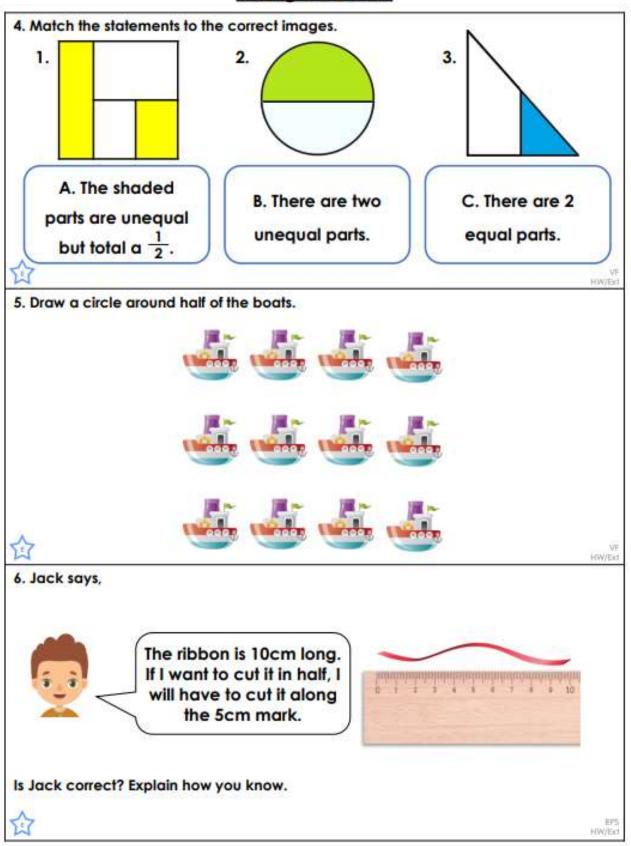
Year 2 Homework

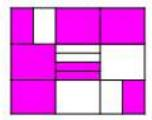
Recognise a Half




Recognise a Half



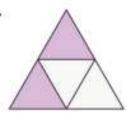
1.



2.



3.



A. The shaded parts equal $\frac{1}{2}$. B. There are two unequal parts.

C. The shaded parts equal more than $\frac{1}{2}$.

8. Draw a circle around half of the toys.





















9. Jemma says,



The ribbon is 12cm long. I cut it in half. One of my lengths is now 5cm.



Is Jemma correct? Explain how you know.

